GRAPHTEC

Cutting Plotter

CE8000series

CE8000-40/CE8000-60/CE8000-130









Window Signs

Traffic Signs

Heat Transfer







Product Labels

Stickers

Custom-made Merchandises







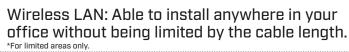
POPs

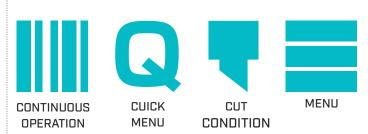
Cards

Backlight Films

NEW FUNCTIONS!







Touch panel: The operability has been improved. Frequently used functions are displayed as icons.



Media Set Assist: Suction fans are installed to avoid media lift and shift when feeding.



Email notification function: The completion and error of continuous cut will be notified to users by email.

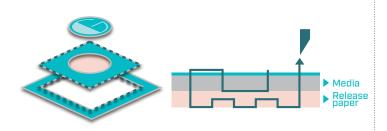
FEATURES TO IMPROVE YOUR PRODUCTIVITY



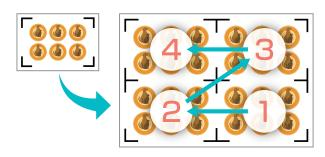
Top-level cutting speed, accuracy, quality will be your best business partner.



Can be combined with any printers when creating stickers and lables (Print&Cut).



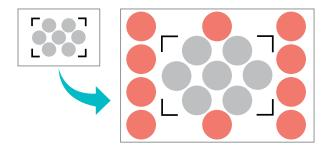
Operate both half-cut and perforation cut with one tool.



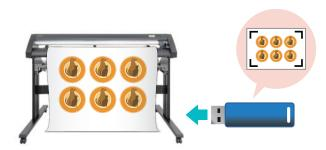
Multiple-mark compensation (Matrix copy) function supports Omm margin.



Economy efficient by making full use of the media margin that tends to be wasted.



Cutting data can be placed outside the registration marks and able to make full use of the media.



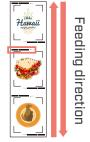
By inserting a USB flash memory, cutting data can be transfered without using a PC.



Automatic identification of cutting data with the dedicated barcode avoids cutting wrong data.



Available for both directions!



Just operate START and the cutting plotter detects the right data with the barcord automatically.

Software included as standard

Cutting Master 5 (Windows / Mac)

RIP software to send cutting data from Adobe Illustrator / CorelDRAW to the cutting plotter.

- Registration marks setting Objects layout
- Cutting conditions setting

etc.

Graphtec Studio 2 (Windows / Mac)

Create, design, edit objects&texts and send data to the cutting plotter.

- Registration marks setting Basic design of objects&texts
- Objects Layout Cutting conditions setting

etc.

Specifications					
Name		CE8000-40	CE8000-60	CE8000-130	
Cutter type		Roll feed	1		
Drive system		Digital servo			
Max. cutting area [W x L]		375mm x 50m	603mm x 50m	1270mm x 50m	
Accuracy guaranteed cutting area (W x L) when using basket		355mm x 2m	583mm x 2m (583mm x 5m)	1250mm x 2m (1250mm x 5m)	
Mountable media size	Minimum	50mm		85mm	
	Maximum	484mm (19inch)	712mm (28inch)	1372mm (54inch)	
Mountable roll n	nedia weight	5kg	9kg	17kg	
Number of push rollers		2		3	
Max. cutting speed (45°)		900mm/s 1000mm/s		1000mm/s	
Max. acceleration		21.2m/s2 [45º]		14.1m/s2	
Cutting force		4.41N (450gf)			
Min. font size		Alphanumeric: approx. 5mm (varies depending on font and media)			
Mechanical step size		0.005mm			
Programmable step size		GP-GL: 0.1 / 0.05 / 0.025 / 0.01mm, HP-GL™: 0.025mm			
Repeatability		Max. 0.1mm in plot up to 2m (Excluding media expansion and contraction)			
Installable number of tools		1			
Blade types		Supersteel			
Pen types		Oil-based ballpoint pen, Water-based fiber-tip pen			
Media types		Max. 0.25mm thickness Marking film (PVC / fluorescent / reflective) *High intensity reflective sheet is not supported			
Interface		Wireless LAN, USB2.0, Ethernet 10BASE-T/100BASE-TX (optional)			
Buffer memory		2МВ			
Command sets		GP-GL / HP-GL™ * (Set by command or auto-detect)			
Display		Touch panel (240dot x 128dot)			
Power source		AC100-120V, AC200-240V, 50/60Hz (auto-switchover)			
Power consumption		Max. 140W			
Operating environment		$10-35^{\circ}$, $35-75^{\circ}$ R.H. (non-condensing)			
Accuracy guaranteed environment		16 - 32°C , 35 - 70% R.H. (non-condensing)			
External dimensions [W x D x H] including stand		677 x 289 x 266mm	903 x 582 x 1076mm	1644 x 811 x 1076mm	
Weight (approx.) including stand		11kg	21kg	40kg	
Safety standards		PSE, UL/cUL, CE marking			
EMC standards		VCCI Class A, FCC Class A, CE marking			
Standard includ	ed software	Cutting Master 5, Graphtec Studio 2, Window	s Driver		
***************************************		1			

^{*}HP-GLTM is a registered trademark of Hewlett-Packard Company.

Options		
Item	Name	Description
Media baskets	PG0111	for CE8000-60
	PG0112	for CE8000-130
Roll media stocker	OPH-A57	for CE8000-60
Carrier sheet table	OPH-A45	for CE8000-40/60

Standard accessories	
●AC power cable	●Cutting blade (CB09UB-1P)
●Cutter plunger (PHP33-09N-HS)	●Roll media stocker (CE8000-40 only)

●Stand (CE8000-60/130 only) Setup manual Safety guide •WLAN module set

Supply items				
Item	Name	Description		
Cutter plunger	PHP33-CB09N-HS	Cutter plunger for Φ0.9mm x1		
	PHP33-CB15N-HS	Cutter plunger for \$\phi_1.5mm x1\$		
Blade	CB09UB-5	Φ0.9mm, 45º, Supersteel (for PVC film)		
	CB09UB-K60-5	φ0.9mm, 60º, Supersteel (for PPF)		
	CB15U-5	φ1.5mm, 45º, Supersteel (for paper, cardboard)		
	CB15U-K30-5	φ1.5mm, 30°, Supersteel (for paper, cardboard)		
Loupe	PM-CT-001	Blade loupe (for PHP33/PHP35 series)		
Fiber-tip pen holder	PHP31-FIBER	x1		
Ballpoint pen	KF700-BK	Black x10		
	KF700-RD	Red x10		
Ballpoint pen holder	PHP34-BALL	x1		
Ball point pen refill	KB700-BK	Black x10		
Carrier sheet	CR09300-A3	for A3 size x2 *Please use with Cutting media table (OPH-A45).		
Cutting mat	PM-CR-013	for CE8000-40 x2		
	PM-CR-014	for CE8000-60 x2		
	PM-CR-015	for CE8000-130 x2		
USB cable	PM-ET-001	Cable length: 2.9m x1		

Brand names and product names listed in this brochure are the trademarks or registered trademarks of their respective owners. Items mentioned are subject to change without notice. For more information about product, please check the website or contact your local representive.

Important safety instructions

Before using it, please read the user manual and then please use it properly in accordance with the description. To avoid malfunction or electric shock, please ensure ground connection and use it in specified power source.



